How oestrogenic is the contraceptive pill to fish?

loanna Katsiadaki

Tim Williams, Marion Sebire, Jessica Elphinstone-Davies, Philipp Antczak, Jaanika Kronberg, Tom White, Mark Viant, Kevin Chipman, Francesco Falciani.

10th ISRPF, Olhao Portugal, May 2014







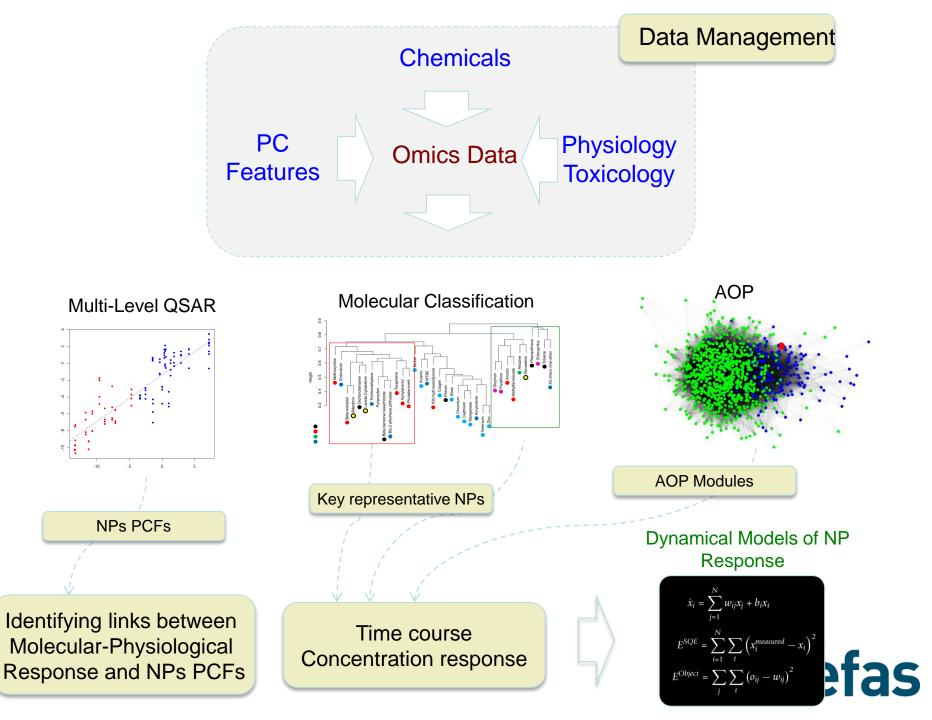
Systems biology in toxicology



"This is a very dysfunctional company. No one will talk about the elephant in the boardroom!"

- Toxicological evaluation in general is confined to the assessment of chemical safety on an individual basis
- In reality neither humans nor wildlife are exposed to a single chemical at any time
- Testing of various chemical combinations at various concentrations is impossible
- Can systems toxicology predict mixture toxicity to aid chemical risk assessment in the aquatic environment?







Department for Environment Food and Rural Affairs

The use of systems toxicology to reconstruct molecular pathways of adverse outcome

•Identify a priority list of 10 chemicals that will undergo extensive testing and construct/archive a toxicogenomic data set relevant to these chemicals by mining existing datasets

•To determine molecular signatures induced by these chemicals in the 3-spined stickleback

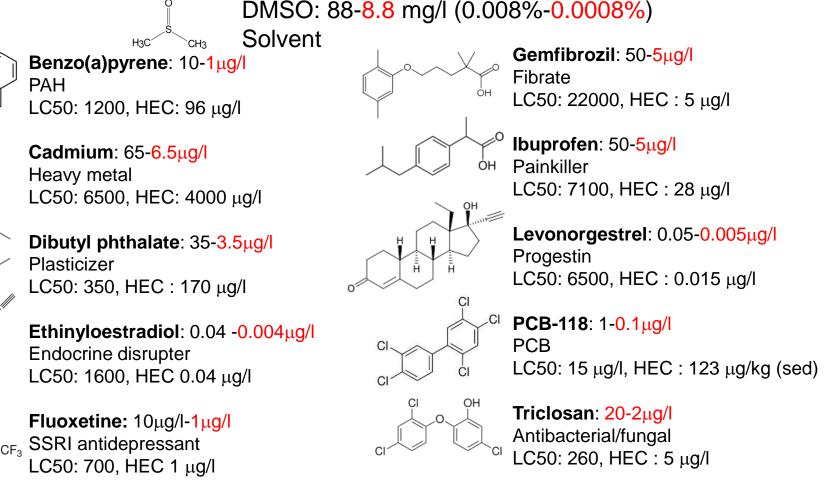
•Identify non-additive molecular responses in chemical mixtures exposures

•To determine the physiological effects of chronic exposure to single and mixed chemicals

•Develop a computational model linking molecular targets of individual chemicals to non-additive molecular and physiological responses in mixture exposures



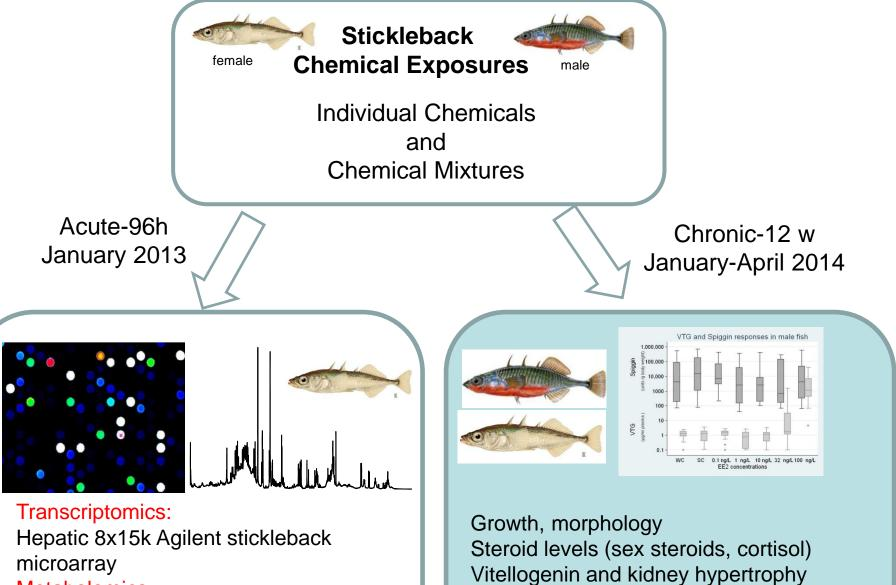
The ten model chemicals acute-chronic (µg/L)



LC50: Lowest found for stickleback or most sensitive fish species. HEC: Highest environmental concentration found

Cd²⁺

Experimental design



Metabolomics:

Hepatic polar and non-polar FT-ICR Mass Spectrometry Gonadal histopathology Reproductive behaviour (nest building)

Monster experiments

40 treatments

10 individual chemicals, 2x controls (water/solvent) 25 mixtures of 5 components plus solvent, 1 mixture with all 10 chemicals All in duplicate tanks = 80 tanks (800 fish) Fish (laboratory-bred over 12 generations) 10 sticklebacks per tank (mixed sex, pre-breeding) Exposures Flow-through (7 changes

per day) Chemical analysis: 4/7 chemicals weekly





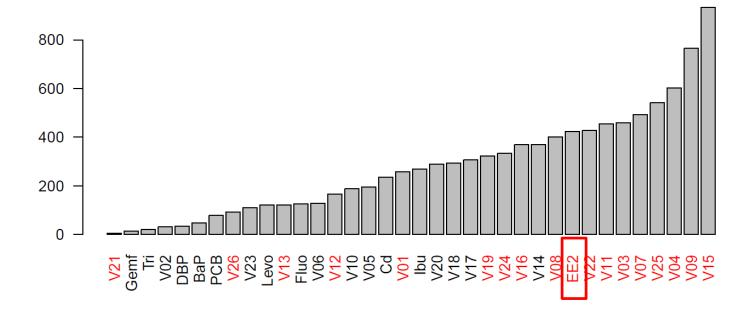
Mixture selection

- 1) Preferential selection of sets containing the pharmaceuticals Ibuprofen, Ethinyl-oestradiol and Levonorgestrel
- 2) A balanced combination of these three chemicals (maximising chemical variability),
- 3) A minimum representation of 3 sets for any compound,
- 4) Computer-generated combinations, which were checked for re-occuring combinations.

Exposure	WC	SC	BaP	Cd	DBP	EE2	Fluo (Gem	lbu L	evo f	РСВ	Tri	V01	V02	V03	V04	V05	V06	V07	V08	V09	V10	V11	V12	V13	V14	V15	V16	V17	V18	V19	V20	V21	V22	V23	V24	V25	V26
Solvent	0	1	1	1	1	1	1	1	1	1	1	1	1		1	1	1	1		1	1	1			1	1	1			1	1	1	1	1	1	1		1
Benzo[a]pyrene	0	0	1	0	0	0	0	0	0	0	0	0	0	1	1	0	0	0	1	1	0	0	1	1	0	0	0	1		1	0	0	1	0	0	0	1	1
Cadmium	0	0	0	1	0	0	0	0	0	0	0	0	1	0	0	0	0	0	0	1	1	1	0	0	0	1	0	0		1	1	0	0	1	0	1	0	1
Dibutyl phthalate	0	0	0	0	1	0	0	0	0	0	0	0	0	0	0		0	0	0	0	1	0	0	0		1	1	0	1	1	0	1		1	1			1
Ethinyl-oestradiol	0	0	0	0	0	1	0	0	0	0	0	0	1	0	1	1	0	0		1	1	0	1	1	1	0		1	0	0	1	0	1	1	0	1	1	1
Fluoxetine	0	0	0	0	0	0	1	0	0	0	0	0	0	1	0	0	1		1	0	1	0	0	0	0	1	1	1	1	0	0	0	0	0	1	1	0	1
Gemfibrozil	0	0	0	0	0	0	0	1	0	0	0	0	1	0	1	1	0		1	0	0	1	1	0	1	0	0	0	0	1	0		0	0	1	0	0	1
Ibuprofen	0	0	0	0	0	0	0	0	1	0	0	0	0	1	1	0	1	1	0	0	1	0	0	1	0	1	1	0	0	0			1	1	1	0	0	1
Levonorgestrel	0	0	0	0	0	0	0	0	0	1	0	0		0	0	1	1	0	1	1	0			1		0	0	1	1	1	1		0	0	1	1	1	1
PCB-118	0	0	0	0	0	0	0	0	0	0	1	0	1	1	0	0		1	0	0	0		1	0	1	0	0	0	0	0	0	1	1	1	0	0	0	1
Triclosan	0	0	0	0	0	0	0	0	0	0	0	1	0	1	1	1	1	1	0	1	0	1	0	1	0	1	1	1	0	0	1	0	0	0	0	0	1	1



All differentially expressed genes

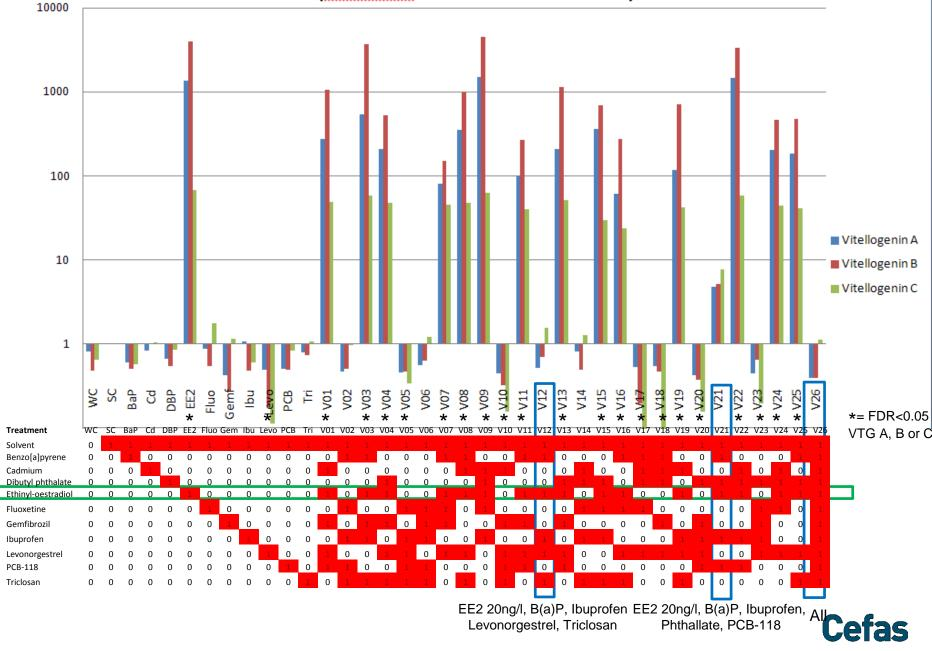


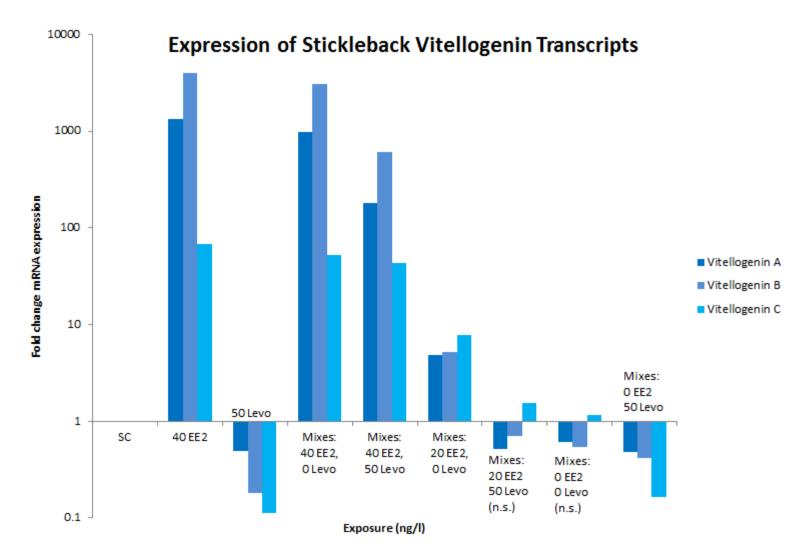
- Number of differentially expressed genes as compared to solvent control for all single and mixture exposures.
- Exposures marked in red contain EE2, but some mixtures elicit fewer responses than EE2 alone: antagonistic effects?



Fold change in expression of Vitellogenin genes

(normalised to mean of solvent controls)

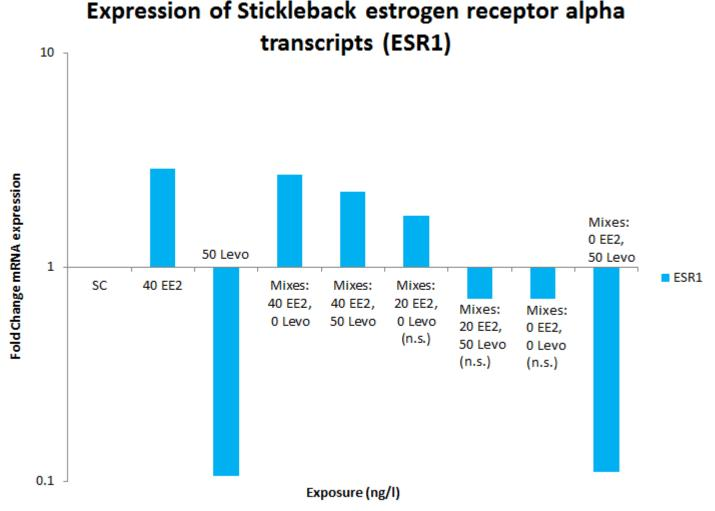




Normalised to mean of solvent controls. All changes statistically significant except where noted (n.s.)

EE2 and Levonorgestrel give opposite responses. Each chemical can mask out the effect of the other at specific concentrations





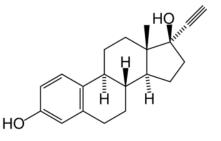
Normalised to mean of solvent controls. All changes statistically significant except where noted (n.s.)

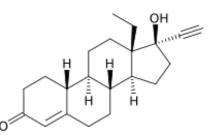
- Levonorgestrel (50ng/l) decreased expression of ESR1, but did not affect expression of androgen receptors so appears to act as an anti-estrogen.
- EE2 and Levo show opposite effects on ESR1 expression, at a certain concentration of each the response is cancelled out.

First example of mixture effects

Active components of many oral contraceptives



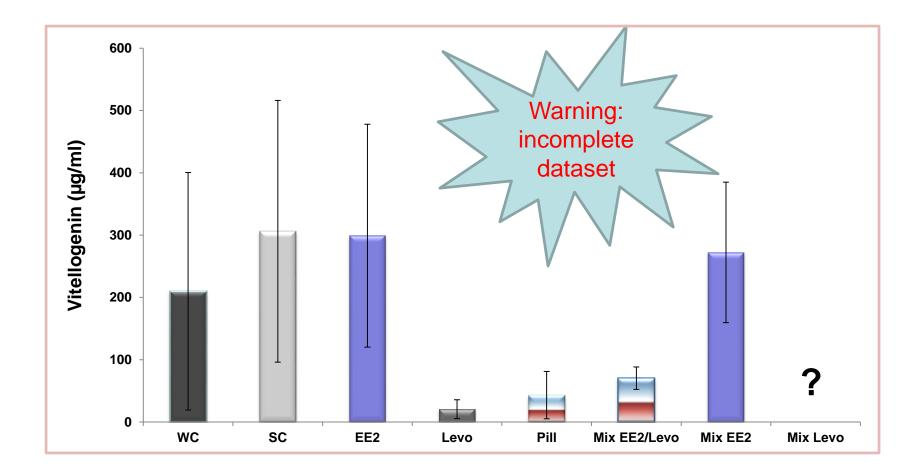




- The ratio at which they used in contraceptives suggests overall effect is androgenic/anti-oestrogenic!
- Both are detected in aquatic environments at ng/l levels, particularly downstream of WWTPs



Chronic exposures-female plasma VTG





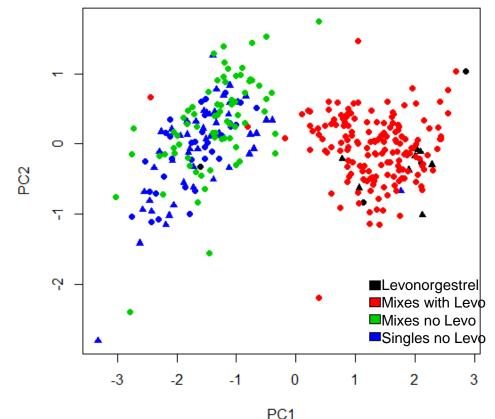
Chemical recovery of selected chemicals during the two exposures (in µg/L)

	A	cute exp	osure (Ja	n 2013)		Chronic exposure (Jan 2014)									
Chemical	EE2	Tri	Cd	Flu	EE2	EE2	Tri	Cd	Flu	РСВ	BaP				
Nominal	0.04	20	65	10	0.02	0.004	2	6.5	1	0.1	1				
wc	<0.00036	0.0185	0.15	0.2	<0.00036	<0.00036	0.00650	0.1	0.2	<0.001	<0.01				
sc	<0.00036	0.022	0.1	0.2	<0.00036	<0.00036	0.00560	<0.1	0.2	<0.001	<0.01				
Measured	0.033	3.14	65.90	6.94	0.018	0,0034	1.02	6.38	0.715	0.031	0.087				
n (sample)	17	13	13	11	2	21	18	18	14	16	20				
% recovery	82.27	15.71	101.38	69.38	90.2	85	51.3	98.13	71.50	31.04	8.73				



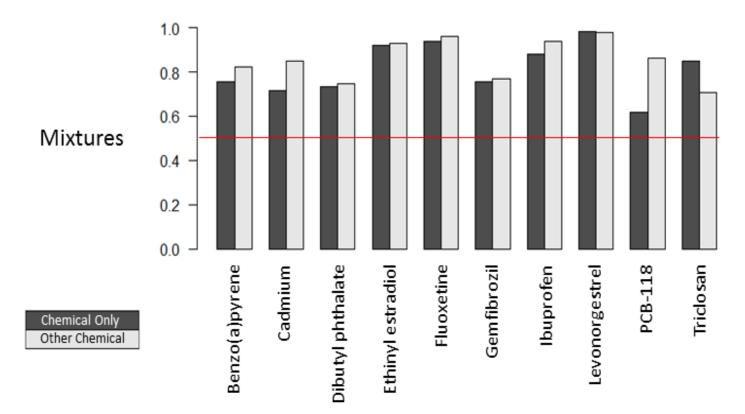
Predictive Modelling Approach





The genetic algorithm (GALGO) develops models, based on a subset of genes, that discriminate between exposures with or without levonorgestrel. This model is still effective for mixtures.

Model developed to predict presence of individual chemicals within mixtures



Dark grey bars represent the specific accuracy for a specific compound while light grey represents the accuracy of prediction of all other compounds.



Towards a System Level Understanding of Non-Model Organisms Sampled from the Environment: A Network Biology Approach

Tim D. Williams, Nil Turan, Amer M. Diab, Huifeng Wu, Carolynn Mackenzie, Katie L. Bartie, Olga Hrydziuszko, Brett P. Lyons, Grant D. Stentiford,

Molecular Toxicity Identification Evaluation (mTIE) Approach Predicts Chemical Exposure in Daphnia magna

Philipp Antczak,[†] Hun Je Jo,[‡] Seonock Woo,[¶] Leona Scanlan,[¶] Helen Poynton,[∥] Alex Loguinov,[¶] Sarah Chan,[⊥] Francesco Falciani,^{*,†,#} and Chris Vulpe^{*,¶,#}

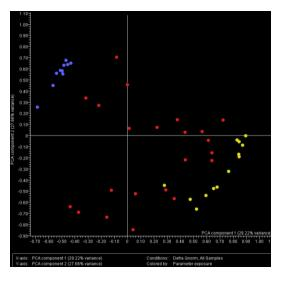
John M. Herbert, Joseph K. Abraham, Ioanna Katsiadaki, Michael J. Leaver, [...], Francesco Falciani 🖾, [view all]

Published: August 25, 2011 • DOI: 10.1371/journal.pcbi.1002126



Conclusions

- The overall oestrogenising potential of the contraceptive 'pill' has been long overestimated as almost all laboratory exposures to date focus on EE2 alone
- Progestins are extremely powerful steroids, exerting profound effects at low concentrations similar to those reported in males by EE2
- EE2 and Levo together, as used in contraceptives, are driving responses in opposite directions for key genes involved in reproduction (VTGs, Chgs, ERα,..)



Chemical mixtures can not be assessed on the basis of concentration addition only, antagonism and synergism are possible and do happen!
Combining chemical physicochemical properties, high-throughput omic data, pathway analysis and computational modeling is a powerful approach that could provide the only means of evaluating and predicting mixture toxicity, saving thousands and thousands of fish lives as well as money



Acknowledgements

- Marion Sebire and Jessica Tasker for all the hard work during fish exposures
- Tim Williams (Chipman lab) for the microarrays
- Philipp Antczak (Falciani lab) for computational modelling
- Alex (Sandy) Scott for always having the time to listen and advise!







